

Disclaimer



This Investor Presentation ("Investor Presentation" or the "Document") has been prepared by Adriatic Metals PLC (United Kingdom company number 10599833) ("Company") and is general background information about the Company and its wholly owned subsidiaries activities as at the date of this Presentation. This Document is prepared for the benefit and internal use of the recipient (the "Recipient"). It is provided on a confidential basis and the Recipient cannot reproduce in whole or in part any information provided in this Investor Presentation or communicate the information of this Investor Presentation to any third party without the prior written consent of the Company. This Document has been prepared on the basis of publicly available information and certain confidential information. The Company has relied upon and assumed, without independent verification, the accuracy and completeness of all such information, including forecasts. It contains selected information and does not purport to be all inclusive or to contain all of the information that may be relevant to the Document. The recipient acknowledges that circumstances may change and that this Document may become outdated as a result. The Company is under no obligation to update or correct this Document. The Company, its affiliates, officers, directors, employees and agents do not accept responsibility or liability for this Investor Presentation or its contents (except to the extent that such liability cannot be excluded by law). No representation or warranty is made as to the Investor Presentation's accuracy or completeness and the Company assumes no obligation to update the Investor Presentation's information contained herein. Any requests for information in connection with this Document should be addressed directly to the Company and to no other party.

This Investor Presentation may contain forward-looking statements that involve risks, uncertainties and other factors concerning, among other things, the Company's expected financial performance and strategic operational plans. Such forward-looking statements are not guarantees of future performance and involve known and unknown risks, uncertainties, assumptions and other important factors, many of which are beyond the control of the Company's actual results could differ materially from the results expressed or implied by such forward-looking statements, and reported results should not be considered as an indication of future performance. It is not possible to accurately predict the future revenues or profitability of the Company or whether any revenues or profitability will eventuate. The business of the Company is dependent upon a number of factors and many of these factors are outside the control of the Company.

This Document is not a prospectus under Australian law. This Document is provided to you on the basis that you are a sophisticated, professional or other investor who would not require a disclosure document because of section 708 of the *Corporations Act 2001 (Qth)*. As it is not regulated by the *Corporations Act*, this Investor Presentation does not purport to contain all of the information that would be contained in a prospectus or that recipients may require in order to evaluate whether to invest in the Company. Any recipient of this Investor Presentation is responsible for conducting their own due diligence and other enquiries as well as making their own analysis and their own independent assessment of the information provided herein. You may wish to consult your broker, solicitor, banker, accountant or other professional advisor about its contents. Any decision to rely on the information contained in this Investor Presentation is the sole responsibility of the recipient of this Document and the Company will not be responsible for any loss incurred by the Recipient as a result of any actions taken by them. The Company represents a speculative business and involves a high degree of risk.

Nothing in this Investor Presentation constitutes the provision of financial or legal advice. The Recipient should consider its own financial situation, objectives and needs, and conduct its own independent investigation and assessment of the contents of this Document, including obtaining investment, legal, tax, accounting and such other advice as it considers necessary or appropriate. Further, nothing in this Investor Presentation constitutes an offer for the sale of securities. This Investor Presentation does not constitute an offer or invitation in any place in which, or to any person to whom, it would not be lawful to make such an offer or invitation. The distribution of this Investor Presentation (including in electronic form) outside Australia may be restricted by law and persons who come into possession of this Investor Presentation outside Australia should seek advice on and observe any such restrictions. Any failure to comply with such restrictions may constitute a violation of applicable securities laws.

The information contained in this Investor Presentation is prepared as of 11 June 2018. Neither the delivery of this Investor Presentation nor any offer, issue or sale contemplated by this Investor Presentation at any time implies that the information contained in it is correct, that any other information supplied in connection with the Offer is correct or that there has not been any change (adverse or otherwise) in the financial conditions or affairs of the Company at any time subsequent to the preparation date. In particular, the Company is not under any obligation to any person to update this Investor Presentation at any time after an issue of Shares.

Development, Exploration and Growth in the World's Most Prospective Polymetallic Region



World class Exploration Results with strong growth potential and a past producing mine

- Continued exceptionally high grade intercepts
- Brownfield open pit with a ready to access orebody, 80% Measured and Indicated
- Expanding strategy, based on known mineralisation
- Base metals with stellar precious metals by-product

World Class Location

- Pro-mining jurisdiction
- Significant local Vares government support (see slide 18)
- Unanimous municipal support¹
- Europe, Stable multi-party democracy
- Underexplored portion of Tethyan belt
- First class infrastructure, low cost environment

4 rigs active & well funded budget



Corporate Overview



Corporate Snapshot

TICKER
ASX:ADT

SHARES OUTSTANDING
130.8 million

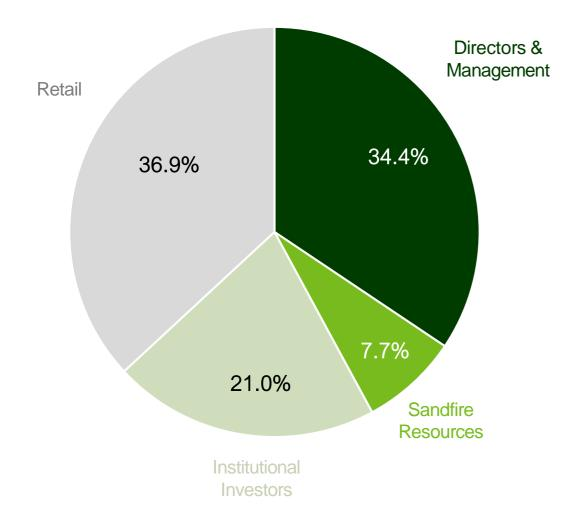
19.5 million

(Option break-down below)

MARKET CAP **A\$52 million**

(undiluted, share price A\$0.40)

Shareholder Breakdown



Positioned with strong share register including significant management ownership, fully funded 2 year exploration & development budget

- Management has a 34% ownership, escrowed for 2 years
- World class potential recognised by sophisticated investor Sandfire (ASX:SFR)
- Majority retail ownership leveraged to news flow
- A\$8.5 million cash²

2. As at June Qtr. 2018 and AUD/GBP 0.55

^{1.} Australian Dollars (AUD) unless specified otherwise

Directors and Management





Peter Bilbe Non-Executive Chairman

Mr Bilbe is a mining engineer with 40 years Australian and international mining experience in gold, base metals and iron ore at the operational, CEO and board levels.

Mr Bilbe is currently Nonexecutive Chairman of Independence Group NL and is also Non-executive Chairman of Intermin Resources Ltd, an emerging gold developer.



Geraint Harris CEO

Mr Harris is a mining engineer with over 20 years experience across mining operations, consultancy, fund management and project finance – specialising in gold and base metals.

Mr Harris has worked and lived in numerous countries across his career was previously Manager mine services for Lisheen (high grade U/G) in Ireland, one of the biggest historical zinc mines in the world.



Paul Cronin Non-Executive Director

Mr Cronin is a resource finance specialist, with significant experience in equity, debt and mergers and acquisitions within the sector. Paul was previously MD of ASX Listed Anatolia Energy.

Paul was previously Vice President at RMB Resources and is CEO and MD of TSX listed Black Dragon Gold.



Julian Barnes

Non-Executive Director

Mr Barnes is a geologist with extensive experience in major exploration and development projects. Previously, he was Executive Vice President **Dundee Precious Metals** where he lead exploration, project acquisition, and due diligence with a strong focus on Balkan mining & development.

Julian founded and led Resource Service Group for nearly two decades. which ultimately became RSG Global and has since been sold to Coffey Mining.



Miloš Bošnjaković Eric de Mori

Head of Regulatory & Non-Executive Director

Mr Bosnjakovic is a dual national of Australia and Bosnia Herzegovina and was the co-founder of ASX-listed Balamara Resources Limited.

He has significant experience in mineral projects in the region and is a qualified lawyer companies and is with extensive experience in the Former Yugoslav Republics, Australia and New Zealand.



Non-Executive Director

Mr de Mori is a corporate advisor with over 15 years experience in ASX listed companies.

Mr de Mori has held several Director and major shareholder positions with ASX listed currently Head of Natural Resources for Institutional stockbroker Ashanti Capital.

Robert Annett

Head of Exploration

Mr Annett is an experienced geologist with over 40 years experience across all aspects of exploration, evaluation and mining of precious, base & industrial metals. He is a JORC Competent Person and is responsible for the day to day management of all exploration works, based primarily in Bosnia.

Adnan Teletovic

General Manager

Mr Teletovic is a dual Bosnian-Australian national with extensive experience in the mining industry having previously held senior positions at Kalgoorlie Consolidated Mines, BHP Billiton and the Prevent Group, one of Bosnia's largest diversified industrial corporations.

Sean Duffy

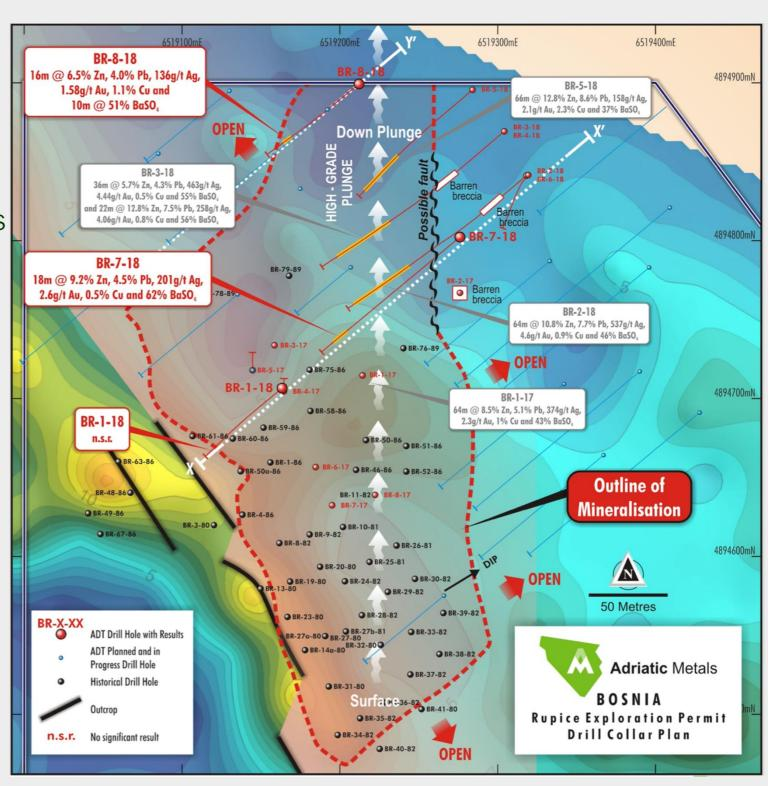
Company Secretary/ CFO

Mr. Duffy brings with him more than 20 years of international finance experience in the mining industry, including key positions with BHP Billiton and other AIM/ASX listed companies.

Rupice – High Grade Mineralisation



- 2018 drill holes have already returned the highest grade and thickest result todate (BR 2, 3 & 5)¹
- Near-surface sedimentary-style base metal mineralisation open in all directions
- Exceptional growth potential, only 17% of the anomalies drilled to date
- 18 km from the Veovaca project
- Only 35% of historic holes sampled for precious metals
- High correlation between precious and base metals



Rupice Drill Results



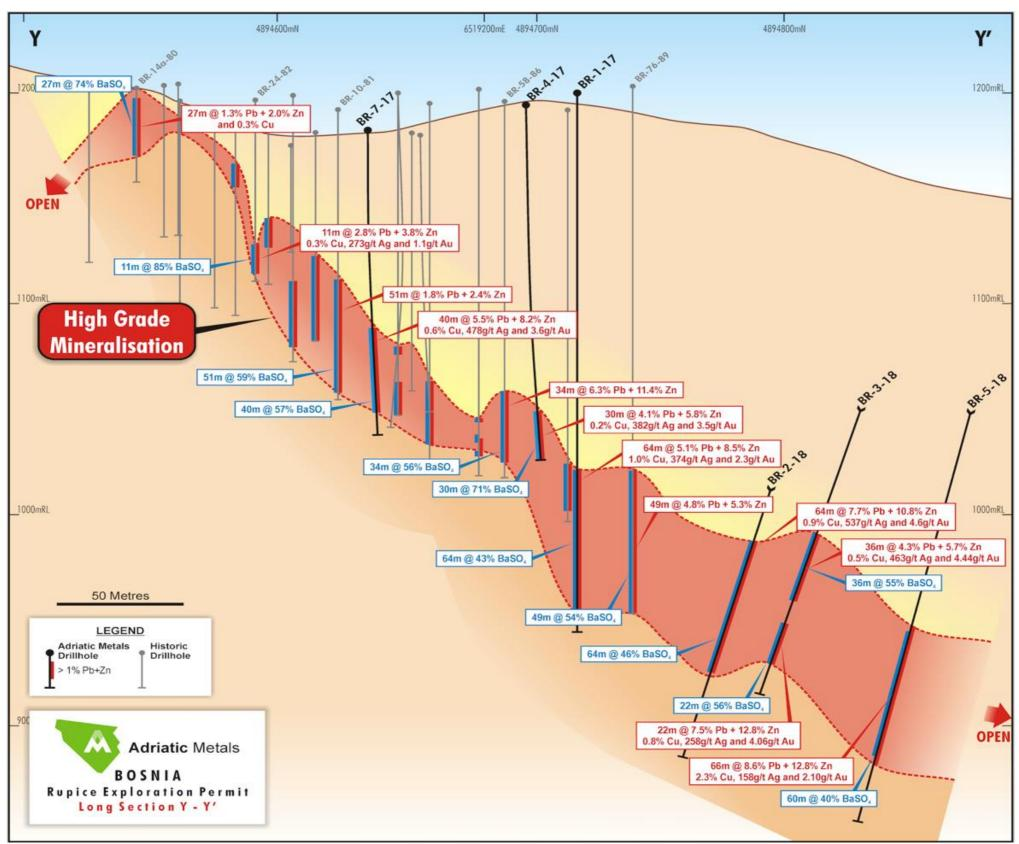
Among the highest grade polymetallic mineralisation globally

- 2018 exploration leveraging off existing 57 hole (7,100m) drilling database
- 380 m of high grade ore intersected in 2017 & 2018 ¹
- 2018 results have extended thick high-grade mineralisation down dip ca. 80m and along plunge ca. 160m

HOLE	FROM	TO	INTERVAL	Au	Ag	Cu	Pb	Zn	BaSO4
	М	М	М	g/t	g/t	%	%	%	%
BR-8-18	206	222	16	1.6	136	1.1	4	6.5	33
BR-7-18	228	246	18	2.6	201	0.5	4.5	9.2	62
BR-5-18	210	276	66	2.1	158	2.3	8.6	12.8	37
BR-3-18	196	232	36	4.4	463	0.5	4.3	5.7	55
BR-3-18	244	266	22	4.1	258	0.8	7.5	12.8	56
BR-2-18	214	278	64	4.6	537	0.9	7.7	10.8	46
BR-7-17	94	134	40	3.6	479	0.6	5.5	8.2	57
BR-6-17	116	138	22	1.8	161	0.3	1.7	1.8	26
BR-4-17	146	176	30	3.5	382	0.2	4.1	5.8	71
BR-1-17	178	242	64	2.3	373	0.9	5.1	8.4	44

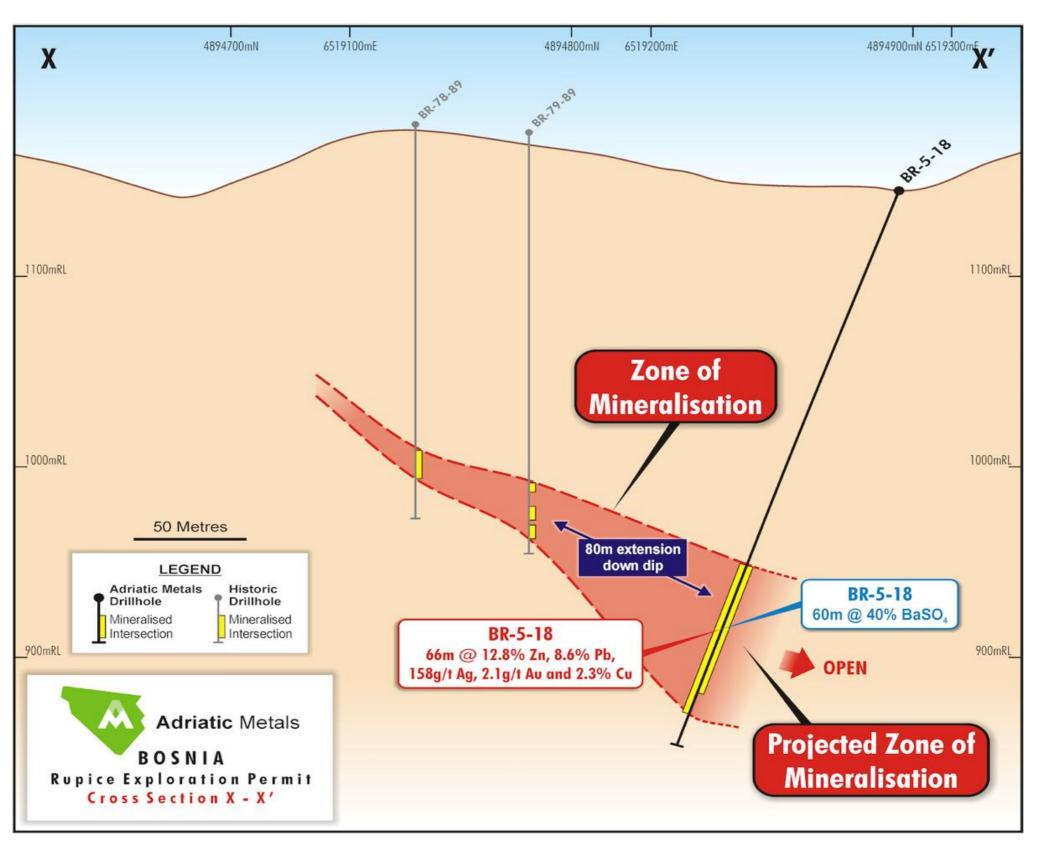
Rupice – Long Section





Rupice - Cross Section



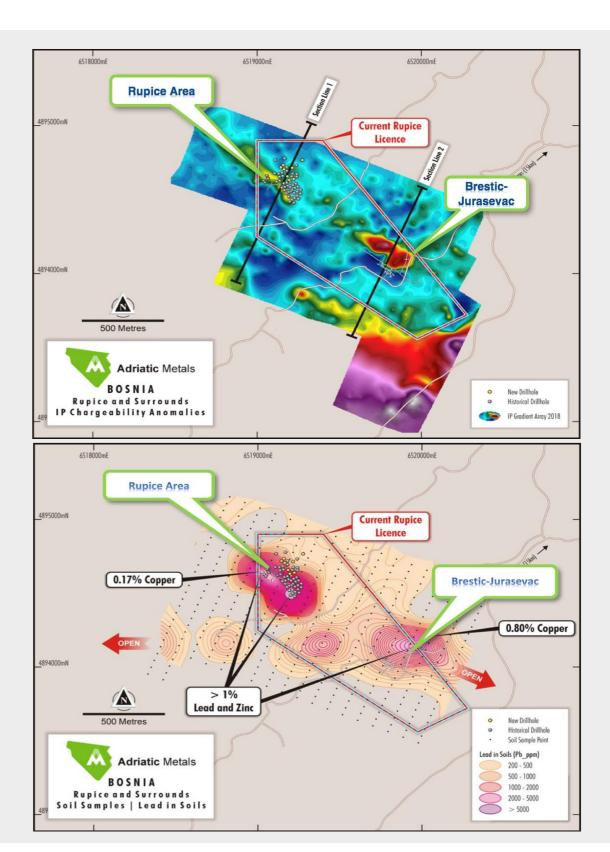


Well Defined Drill Targets



- IP gives anomalous targets along strike from known mineralisation at Rupice towards BJ historic workings (+600m strike length)
- High metal values in soils coinciding with the Rupice prospect and the BJ workings
- High grade grab samples ¹ from Jurasevac of up to 19.4% Zn, 12.25% Pb, 6.49% Cu, 339 g/t Ag and 3.47 g/t Au
- First-pass exploration around Brestic-Jurasevac area is ongoing

Location	Sample ID	Depth (m)	Pb %	Zn %	Cu %	Ag g/t	Au g/t
Jurasevac	1555	Surface	12.25	19.40	0.84	186	2.59
Jurasevac	1553	Surface	9.17	14.80	0.33	231	3.47
Jurasevac	1551	Surface	12.21	9.80	3.30	339	1.28
Jurasevac	1573	0.5	7.06	4.42	4.78	118	0,28
Jurasevac	1554	Surface	8.19	0.79	6.49	120	0.07
Jurasevac	1552	Surface	6.85	1.81	7.34	128	0.47
Jurasevac	1574	0.5	5.57	2.71	0.82	72	0.87
Jurasevac	1576	0.6	4.55	2.91	2.51	105	0.76



Veovaca Overview



- Brownfield open pit mine that has a track record of Zn, Pb and Barite (BaSO4) saleable core
- Visual mineralisation at surface
- Low operating cost environment
- Excellent infrastructure (road, rail, power and water)
- 80% Measured and Indicated Resource
- Approved BiH Resource⁴ and well defined permitting path



Veovaca pit looking south east - ore exposed at surface



Veovaca processing site

4.4Mt Veovaca Resource³

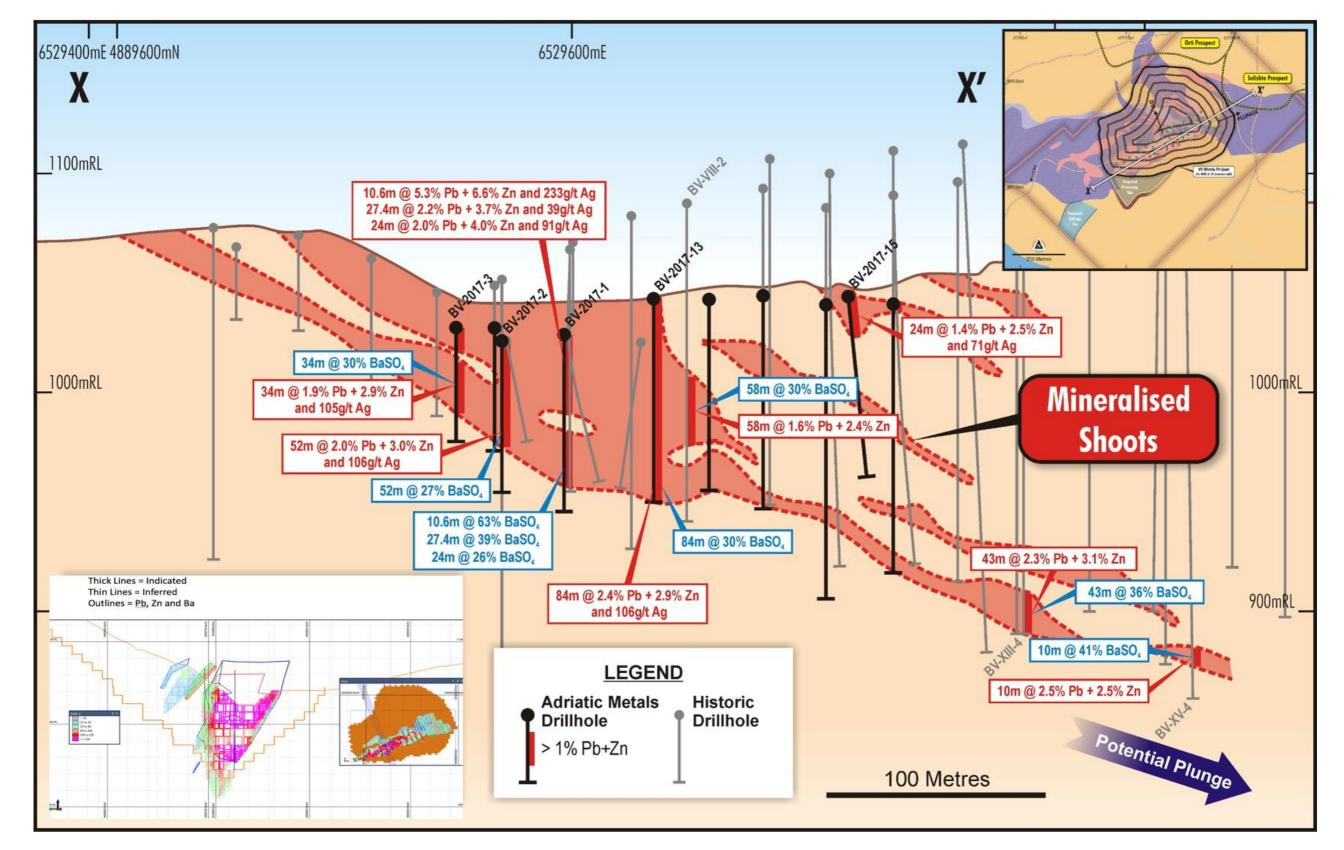
Inside - 2.7Mt (Ind+Inf) @ 2.1% Zn, 1.2% Pb, 19% BaSO_{4,} 0.09g/t Au, 58g/t Ag

Outside* - 1.7Mt (Ind+Inf) @ 1.8% Zn, 1.1% Pb, 20% BaSO₄

* Further drilling is required to include gold and silver into the resource model

Veovaca Long Section

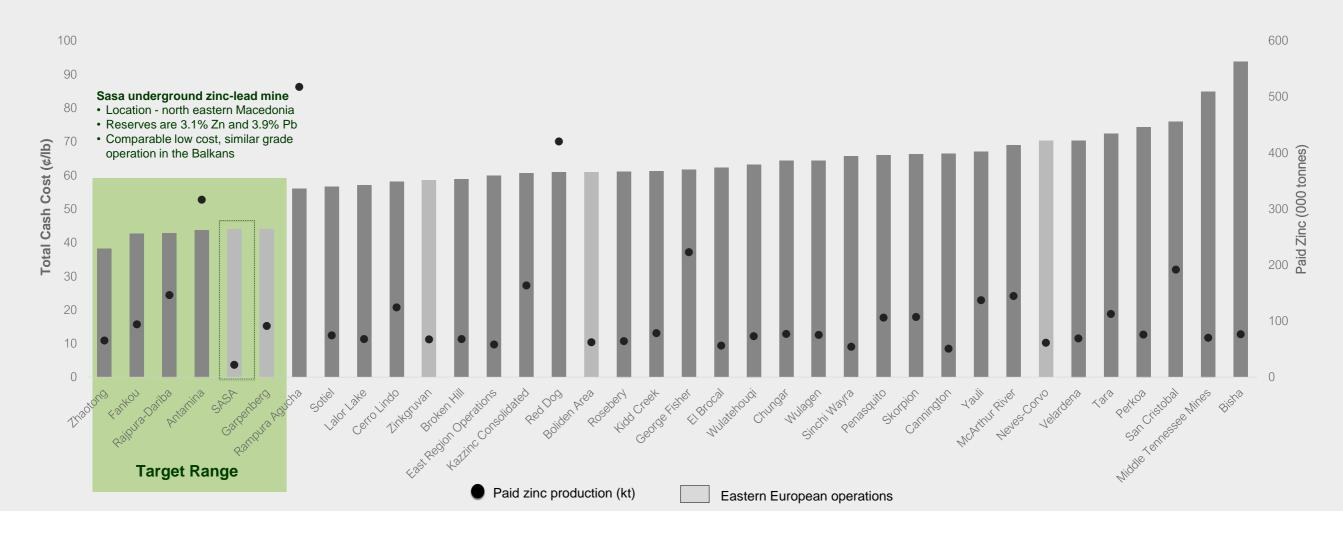




Low Cost Environment



- Low cost power (US 5-8c/kWh), Bosnia is a net exporter of power (principally coal & hydro.)
- Veovaca is located 3.5 km from an operational railway line
- Low labour costs with a highly skilled English speaking workforce
- Open-pit operation at Veovaca with mineralization beginning from surface
- Historic mining in 80's showed saleable production of concentrates
- CSA Global determined an economic cut-off grade of 0.5% Zn Equivalent at Veovaca

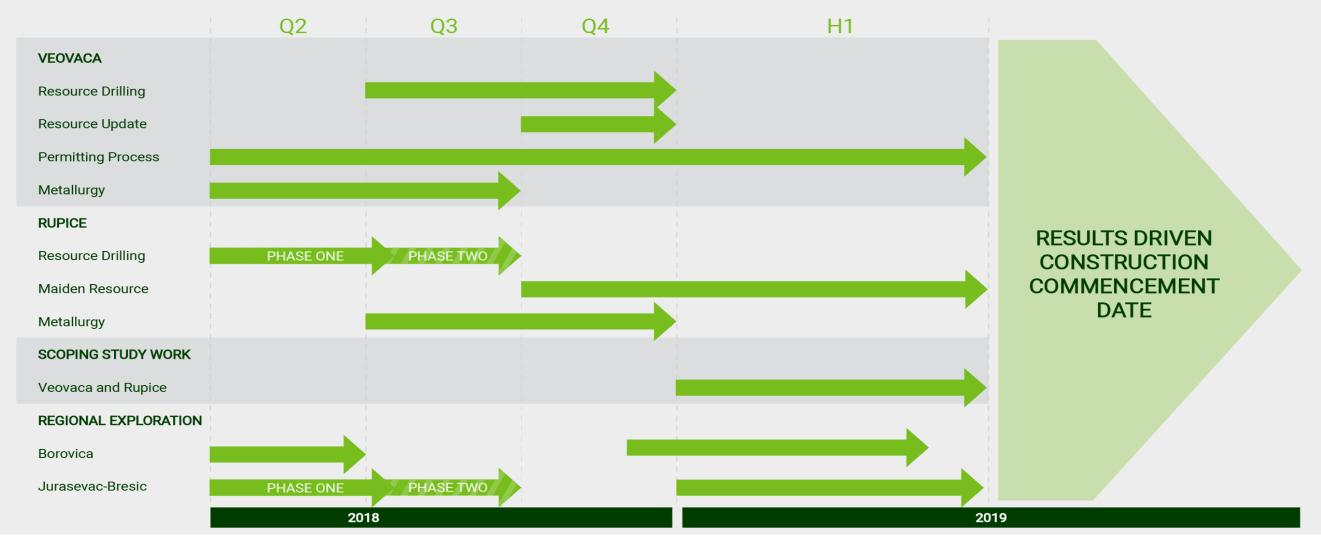


Delivering on News and Milestones



2018 exploration programme underway, with 4 drills operating

- Prioritising the exploration and growth of a high grade resource base at Rupice
- Developing a combined technical approach which optimises project economics at both locations
- Advancing the permitting status on a well defined pathway towards exploitation
- Continued exploration on nearby prospects will define further drill targets for 2018/2019



Strong development and growth



- Rupice; thick and high grade intercepts, well defined mineralisation, open in all directions
- Veovaca; brownfield project with 80%
 M&I Resources and a well defined permitting process
- Superb infrastructure and linking European transport routes
- Balkans a proven low cost operating environment
- Regional targets for near mine discoveries
- Great location for developing mines and making world class discoveries
- Proven management and board with a track record of adding value in in exploration, development and mining
- Well funded for a 2 year budget

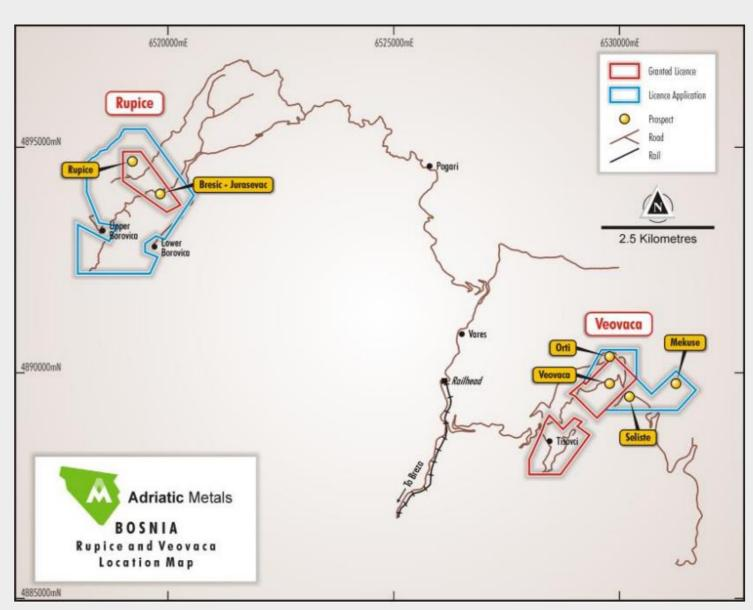


Figure – Existing (Red) and New Concession Areas (Blue)

Contact:



Geraint Harris

Chief Executive Officer

P:+44 20 793 340 77

E: info@adriaticmetals.com

www.adriaticmetals.com



Site of previous Mill at Veovacha

Adam Miethke

Discovery Capital Partners

P:+ 61 420 383 733

E: enquiries@discoverycapital.com.au

www.discoverycapital.com.au

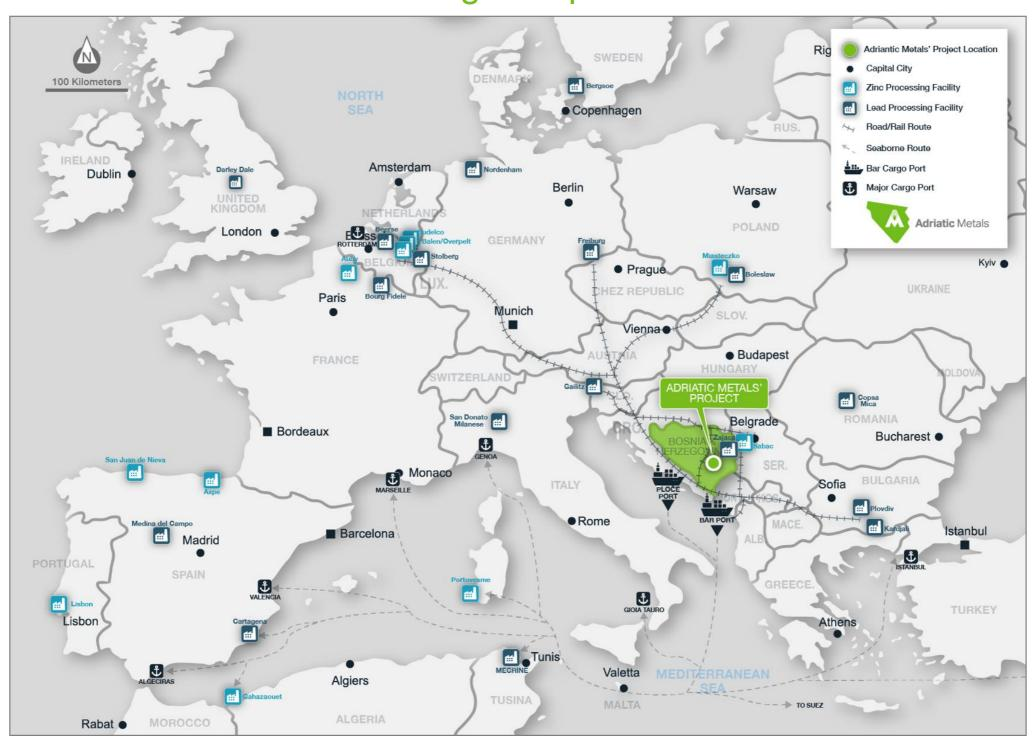


Adriatic Directors and management meeting with Vares town mayor (centre)

Export Potential



Extensive rail network linking European smelters and seaborne market.



Bosnia and Herzegovina



Neighbouring Serbia has some of the worlds largest deposits (Cu, Au) and attracted significant investment from Rio Tinto, Freeport McMoran, First Quantum, Dundee Precious Metals, Nersm

Legacy government regime in Bosnia has limited foreign investment and modern exploration over the last 20 years, creating an opportunity for major discoveries

Stable Democracy:


- 20 years of peace and a multi party political system
- Aspiring entrant to EU and NATO
- Focus area for investment from the EU, EBRD and the World Bank

Pro Mining and Business Friendly Environment:

- Low corporate tax rate of 10%
- Foreign investors have equal rights and full legal protection
- Publicly expressed support from local Vareš government
- No government participation right or free carry requirement
- Extensive rail network linking European smelters and sea board markets through port in Montenegro (Bar) and Croatia (Ploče)
- Skilled workforce, low labour, transport and electricity costs



Quarrying operation between Rupice and Veovaca, permitted ca 2010



City buildings in Sarajevo

"With the arrival of the Australian company "Adriatic Metals" everything was activated again. Of course, this gives hope that Vareš, as it was once developed on the basis of iron ore, will again be a strong and powerful economic centre near Sarajevo" – Mayor of Vareš Zdravko Marošević

Appendix: Zinc and Valuable By-Products Adriatic Metals

Commodity	Zinc (Zn)	Lead (Pb)	Barite(BaSO ₄)	Silver (Ag)	Copper (Cu)	Gold (Au)
Uses	Manufacturing Rubber Paints Soaps Textiles Electrical equipment Alloys Brass Nickel Aluminium	Batteries Ammunition Lifting weights Radiation protectors Solders	Drilling on oil wells Paper manufacturing Rubber manufacturing	Jewellery Silver tableware Mirrors Dental alloys Electrical equipment	*Electrical Equipment *Motor Vehicles *Wiring *Industrial Machinery *Electrical Transmission *Money *Coins *Manufacturing *Household goods	Jewellery Finance and investing Electronics and computers Dentistry and medicine Aerospace Metals and Awards
Key Drivers	Consumer spending Price of zinc Smelter utilisation rate Manufacturing demand LME warehouse inventories	Consumer spending Manufacturing demand Price of lead Energy storage requirements LME warehouse inventories	Consumer spending Demand for oil Manufacturing Demand for drilling grade fluid (as available at Rupice and Veovaca)	Consumer spending Demand for consumer electrical products	Urban expansion Population growth Copper refining activity US Dollar price	Macroeconomic factors Consumer spending US Dollar price Demand for consumer electronic products

Sources
IBIS World Industry Reports
LME Monthly Overviews

Veovaca Drill Results (2017)



Adriatic Metals drilling results at Veovaca exceeding a 5m down hole interval above a 1% lead +zinc cut-off, with no more than 2 intervals below cut-off.

Drill Hole	From	Interval	Pb %	Zn %	BaS04%	Ag g/t	Au g/t
BV-2017-1	0.0	10.6	5.3	6.6	63	233	0.2
	12.6	27.4	2.2	3.7	39	121	0.4
	46.0	24.0	2.0	4.0	26	91	0.1
BV-2017-2	0.0	52.0	1.9	2.9	27	106	0.2
BV-2017-3	0.0	34.0	1.9	2.9	30	105	0.2
BV-2017-4	4.0	88.0	2.0	2.3	28	99	0.1
BV-2017-5	0.0	40.0	0.8	1.3	10	37	0.1
BV-2017-6	0.0	88.0	1.3	1.9	17	54	0.1
BV-2017-7	Hole Aba	andoned Befo	re Target		•		
BV-2017-8	6.0	12.0	0.7	1.1	7	27	0.0
	32.0	80.0	0.9	1.3	12	37	0.1
BV-2017-9	0.0	20.0	1.4	1.5	17	55	0.1
	34.0	42.0	1.0	1.2	13	46	0.1
	84.0	38.0	1.7	2.6	20	77	0.1
BV-2017-10	0.0	42.0	2.6	3.2	37	125	0.2
BV-2017-11	22.0	38.0	1.6	2.1	17	63	0.1
BV-2017-12	0.0	52.0	2.7	3.3	39	133	0.2
	64.0	16.0	2.8	3.8	28	115	0.1
BV-2017-13	14.0	84.0	2.4	2.9	30	106	0.1
BV-2017-14	0.0	20.0	0.7	0.9	8	23	0.0
BV-2017-14	34.0	24.0	0.9	1.8	13	50	0.1
BV-2017-15	0.0	24.0	1.4	2.5	17	71	0.1
	34.0	16.0	0.7	0.9	9	27	0.0
	58.0	26.0	1.6	2.2	17	70	0.1
BV-2017-16	18.0	24.5	0.5	0.9	5	21	0.0
	68.5	20.0	1.4	1.7	15	53	0.1

Rupice Drill Results (historic)



Adriatic Metals drilling results at Rupice exceeding a 5m down hole interval above a 1% lead +zinc cut-off, with no more than 2 intervals below cut-off.

Drill Hole	From	Int	Pb %	Zn %	BaS04%	Cu %	Ag g/t	Au g/t
BR-1-86	77.0	26.0	1.4	1.9	19	n/a	n/a	n/a
BR-9-82	60.0	17.0	2.6	3.0	64	0.3	223	n/a
	83.0	10.0	0.3	1.0	2	n/a	n/a	n/a
BR-10-81	85.0	51.0	1.8	2.4	59	n/a	n/a	n/a
Inc re-assay	90	34.0	n/a	n/a	n/a	n/a	195	1.8
BR-14a-80	4.0	27.0	1.3	2.0	74	0.3	n/a	n/a
	90	34.00	n/a	n/a	n/a	n/a	195	1.8
BR-19-80	19.0	10.0	1.0	2.3	14	n/a	n/a	n/a
BR-20-80	49.0	14.0	1.0	2.0	47	0.2	518	n/a
BR-24-82	66.4	11.4	2.8	3.8	85	0.3	273	1.1
BR-25-81	88.0	34.0	1.0	0.9	38	n/a	n/a	n/a
BR-25-81	90	26.00	n/a	n/a	n/a	n/a	n/a	0.7
BR-27b-81	52.0	6.0	0.9	0.5	46	0.3	59	n/a
BR-29-82	101.0	9.0	0.5	0.5	26	0.2	39	n/a
BR-30-82	123.0	15.0	2.1	2.2	35	0.7	221	n/a
BR-33-82	99.0	14.0	1.7	1.9	3	0.7	43	0.6
BR-34-82	32.0	14.0	0.5	0.9	21	0.5	113	1.1
BR-46-86	152.0	10.0	4.1	5.6	54	n/a	n/a	n/a
BR-50-86	164.0	10.7	1.3	1.0	8	n/a	n/a	n/a
BR-58-86	137.6	33.9	6.3	11.4	56	n/a	n/a	n/a
inc	141.0	24.0	8.0	14.8	61	n/a	n/a	n/a
BR-59-86	129.0	24.0	2.0	4.0	41	n/a	n/a	n/a
inc	147.0	6.0	5.1	11.4	71	n/a	n/a	n/a
BR-60-86	97.0	9.0	2.2	2.0	22	n/a	n/a	n/a
BR-75-86	178.0	12.0	3.6	4.5	4	n/a	n/a	n/a
BR-76-89	190.0	49.0	4.8	5.3	54	n/a	n/a	n/a
inc	204.4	10.8	8.8	9.3	67	n/a	n/a	n/a
BR-78-89	171.1	14.6	1.3	2.0	9	n/a	n/a	n/a
BR-79-89	196.6	7.0	5.2	8.9	42	n/a	n/a	n/a

Source

2018 Resource Estimate



Sources:

- 1. CSA Global, Technical Assessment Report Vares Project February 2018. A full list of drill holes together with drill hole intercepts is available on Adriatic's website at www.adriaticmetals.com
- 2. "The exploration target tonnages and grades in Slide 17 are conceptual in nature and that there has been insufficient exploration to estimate a Mineral Resource, and that it is uncertain if further exploration will result in the estimation of a Mineral Resource."
- 3. CSA Global, Mineral Resource Estimate, Veovaca Deposit, February 2018.

Veovaca P	roject Grade-Tonn	age Report	t													
Cut-Off Zn Eq, 9	Inside/Outside Au/Ag	Category	Volume	Tonnes (kt)	Density	P	Pb		Zn I		BaSO ₄		Au		Ag	
cut-011 211 2q, /	Sample Area	category	('000 m ³)	Torrics (Kt)	(t/m³)	%	Kt	%	Kt	%	Kt	%	Koz	%	Koz	
	Inside	Indicated	853	2,614	3.06	1.14	30	1.94	51	18	478	0.09	8	58	4,881	
	Inside	Inferred	351	997	2.84	0.35	3	1.29	13	5	55	0.07	2	16	501	
	Inside	Sub Total	1,204	3,611	3.00	0.92	33	1.76	63	15	533	0.08	10	46	5,382	
0.5	Outside	Indicated	676	2,024	2.99	0.86	17	1.26	26	15	304	-	-	-	-	
	Outside	Inferred	567	1,620	2.86	0.51	8	0.98	16	7	110	-	-	-	-	
	Outside	Sub Total	1,243	3,645	2.93	0.70	26	1.14	41	11	414	-	-	-	-	
	Total	Total	2,447	7,256	2.96	0.81	59	1.45	104	13	947	-	-	-		
	Inside	Indicated	746	2,313	3.10	1.25	29	2.1	48	20	465	0.1	7	64	4,742	
	Inside	Inferred	141	413	2.93	0.59	2	2.08	9	10	42	0.07	1	28	370	
	Inside	Sub Total	887	2,726	3.07	1.15	31	2.09	57	19	507	0.09	8	58	5,112	
2.0	Outside	Indicated	405	1,254	3.09	1.13	14	1.64	21	20	257	-	-	-		
	Outside	Inferred	150	456	3.04	0.91	4	2.05	9	17	79	-	-	-	-	
	Outside	Sub Total	555	1,710	3.08	1.07	18	1.75	30	20	336	-	-	-	-	
	Total	Total	1,442	4,436	3.08	1.11	49	1.96	87	20	843	-	-	-	-	

Notes

- 1. Mineral Resources are based on JORC Code definitions.
- 2. A cut-off grade of 0.5% Zn Eq has been applied for the Mineral Resource Estimate and reported above a 0.5% and 2.0% Zn Eq cut-off in the table above.
- 3. Zn Eq was calculated using conversion factors of 0.814467 for lead, 0.08413 for barite, 1.463388 for gold and 0.019969 for silver, and recoveries of 90% for all elements. Metal prices used were US\$2,746/t for zinc, US\$2,236/t for lead, US\$240/t for barite, US\$1,250/oz for gold and US\$17/oz for silver.
- 4. The applied formula for the Resource (not including raw drill hole assay data) was: Zn Eq = Zn% * 90% + 0.814467 * Pb% * 90% + 0.087413 * BaSO4% * 90% + 1.463388 * Au(g/t) * 90% + 0.019969 * Ag(g/t) * 90%.
- 5. A bulk density was calculated for each model cell using regression formula BD = 2.718835 + BaSO4 * 0.01292 + Pb * 0.077334 + Zn * 0.022374.
- 6. Rows and columns may not add up exactly due to rounding.

Competent Persons Statement

The Mineral Resource Estimate for Veovaca was compiled by Mr Dmitry Pertel who is a member of the Australian Institute of Geoscientists. Mr Pertel has sufficient experience relevant to the style of mineralisation and type of deposit under consideration and to the activity that is being undertaken to qualify as a Competent Person, as defined in the 2012 Edition of the "Australasian Code for Reporting of Exploration Results, Mineral Resources and Ore Reserves". Mr Pertel is a full-time employee of CSA Global Pty Ltd and has consented to the inclusion of the matters in this report based on his information in the form and context in which it appears.

The information that supports Mr Pertel's Mineral Resource Estimate has utilised data, including the preliminary mineralisation outlines and QAQC, which is based on and fairly represents information which has been compiled by Mr Robert Annett who is a member of the Australian Institute of Geoscientists. Mr Annett has sufficient experience relevant to the style of mineralisation and type of deposit under consideration and to the activity that is being undertaken to qualify as a Competent Person, as defined in the 2012 Edition of the "Australasian Code for Reporting of Exploration Results, Mineral Resources and Ore Reserves". Mr Annett is retained by Adriatic Metals and has consented to the inclusion of the matters in this report based on his information in the form and context in which it appears.

Contact:



Geraint Harris

Chief Executive Officer

P:+44 20 793 340 77

E: info@adriaticmetals.com

www.adriaticmetals.com



Drill rig onsite at Brestic Jurasevac

Adam Miethke

Discovery Capital Partners

P:+ 61 420 383 733

E: enquiries@discoverycapital.com.au

www.discoverycapital.com.au



Adriatic Directors and management with drilling rig en-route to Rupice